## **Review Article:**

# The Association Between Exposure to Ambient Particulate Matter and Childhood Obesity: A Systematic Review and Meta-analysis



Maryam Bahreynian<sup>1</sup> 💿, Marjan Mansourian<sup>2</sup> 💿, Nafiseh Mozaffarian<sup>3</sup> 💿, Parinaz Poursafa<sup>4</sup> 💿, Mehri Khoshhali<sup>3</sup>\* 💿, Roya Kelishadi<sup>3</sup> 💿

1. Department of Nutrition Child Growth, and Development Research Center, Research Institute for Primordial Prevention of Non-communicable Diseases, Student Research Committee, Isfahan University of Medical Sciences, Isfahan, Iran.

2. Department of Biostatistics and Epidemiology, School of Health, Isfahan University of Medical Sciences, Isfahan, Iran.

3. Department of Pediatrics, Child Growth, and Development Research Center, Research Institute for Primordial Prevention of Non-communicable Diseases, Isfahan University of Medical Sciences, Isfahan, Iran.

4. Environment Research Center, Research Institute for Primordial Prevention of Non-communicable Diseases, Isfahan University of Medical Sciences, Isfahan, Iran.



**Citation** Bahreynian M, Mansourian M, Mozaffarian N, Poursafa P, Khoshhali M, Kelishadi R. The Association Between Exposure to Ambient Particulate Matter and Childhood Obesity: A Systematic Review and Meta-analysis. Journal of Pediatrics Review. 2020; 8(1):1-14. http://dx. doi. org/10. 32598/jpr. 8. 1. 1

doj http://dx. doi. org/10. 32598/jpr. 8. 1. 1



#### Article info:

Received: 10 Oct 2018 First Revision: 23 Feb 2019 Accepted: 09 Mar 2019 Published: 01 Jan 2020

## ABSTRACT

**Context:** Physical environment contamination and in particular, air pollution might cause long-term adverse effects in child growth and a higher risk of catching non-communicable diseases later in life.

**Objective:** This study aimed to overview the human studies on the association of exposure to ambient Particulate Matter (PM) with childhood obesity.

**Data Sources:** We systematically searched human studies published until March 2018 in PubMed, Scopus, Ovid, ISI Web of Science, Cochrane library, and Google Scholar databases.

**Study Selection:** All studies that explored the association between PM exposure and childhood obesity were assessed in the present study, and finally, 5 studies were used in the meta-analysis.

**Data Extraction:** Two independent researchers performed the data extraction procedure and quality assessment of the studies. The papers were qualitatively assessed by STROBE (Strengthening the Reporting of Observational studies in Epidemiology) statement checklist.

**Results:** The pooled analysis of PM exposure was significantly associated with increased Body Mass Index (BMI) (Fisher's z-distribution=0. 028; 95% CI=0. 017, 0. 038) using the fixed effects model. We also used a random-effect model because we found a significant high heterogeneity of the included studies concerning the PM (I<sup>2</sup>=94. 4%; P<0. 001). PM exposure was associated with increased BMI (Fisher's z-distribution=0. 022; 95% CI=-0. 057, 0. 102). However, the overall effect size was not significant, and heterogeneity of the included studies was similar to the fixed effect model.

**Discussion:** Our findings on the significant association between PM10 exposure and the increased BMI (r=0. 034; 95%CI=0. 007, 0. 061) without heterogeneity ( $l^2$ =16. 6%, P=0. 274) (in the studies with PM10) suggest that the PM type might account for the heterogeneity among the studies.

**Conclusion:** The findings indicate that exposure to ambient PM10 might have significant effects on childhood obesity.

#### **Key Words:**

Air pollution, Particulate matter, Childhood obesity, Meta-analysis

\* Corresponding Author:

Mehri Khoshhali, MD. Address: Department of Pediatrics, Child Growth and Development Research Center, Research Institute for Primordial Prevention of Non-communicable Diseases, Isfahan University of Medical Sciences, Isfahan, Iran. Tel: +98 (311) 7925215 Tel: +08 (312) 7925215

.....

E-mail: m. khoshhali@yahoo. com

## 1. Context

hildhood obesity is a growing public health problem, even in developing countries (1, 2). It is associated with several health complications during childhood, which will usually extend to adulthood (3). It has several underlying causes, both genetic and environmental factors (4, 5).

Recently, researchers have paid attention to the association between air pollution and obesity, and some studies suggest that ambient air pollution may increase the risk of catching Non-communicable Diseases (NCDs) in adults, diseases such as cardiovascular diseases, diabetes and cancer (6-8). However, little epidemiological evidence is available on the association of exposure to ambient air pollution with the development of childhood obesity (9-11). Physical environment contamination and in particular, air pollution might cause longterm adverse effects in child growth and a higher risk of developing NCDs later in life. The "Obesogenic Environment" hypothesis discusses the impact of environmental chemicals with endocrine disruption properties that can change child growth patterns and result in weight gain, obesity, and obesity-related NCDs (12).

Some previous studies reveal a positive association between exposure to Polycyclic Aromatic Hydrocarbons (PAHs) and childhood obesity (11, 13). A recent study conducted in China reports that long-term exposure to air pollutants, including Particulate Matter  $(PM)_{10}$ , NO<sub>2</sub>, SO<sub>2</sub>, and O<sub>3</sub> is associated with higher risk of childhood obesity and hypertension (14). Moreover, the association of residential traffic density and roadway proximity with rapid infant weight gain and childhood obesity has been documented in some previous studies (15-18). A study on Latino children living in the US shows that higher exposure to NO<sub>2</sub> and PM<sub>2</sub> s is related to higher Body Mass Index (BMI) at the age of 18 (19). However, some other studies report no association between exposure to vehicular traffic and pollutants and the risk of obesity and dyslipidemia in children (20, 21). Therefore, the overall evidence on obesogenic properties of air pollutants is controversial.

## 2. Objectives

Due to the high prevalence of childhood obesity, its multifactorial nature, and the importance of conducting preventive strategies, we aimed to provide a systematic review and meta-analysis on the association of exposure to ambient PM and childhood obesity.

### 3. Data Sources

We performed a systematic review and meta-analysis of human studies that explored the association between PM exposure and childhood obesity. We considered PECO as the following: Population (P): Children and adolescents; Exposure (E): PM exposure; Comparison (C) (There is no comparison between exposed and non-exposed groups because we have reported the correlations of PM exposure and BMI); and Outcome (O): Childhood obesity (BMI).

We systematically searched human studies available on the study subject until March 2018 in PubMed, Scopus, Ovid, ISI Web of Science, Cochrane library, and Google Scholar databases. All cross-sectional and cohort studies were selected. We used the search terms of "Air Pollution" OR "Pollutants" OR "Particulate Matter" in combination with "Obesity" OR "Weight" OR "Body Mass Index" OR "BMI" OR "Overweight" OR "Cardiometabolic" OR "Metabolic Syndrome" OR "Metabolic Syndrome X" OR "Mets" OR "Adiposity" AND "Child" OR "Adolescent" OR "School-aged" OR "Youth" OR "Teenager" OR "Boy" OR "Girl" OR "Student" OR "Pediatrics" in the form of Medical Subject Headings (MeSH) and truncations. The relevant articles were examined without any language restriction.

## 4. Study Selection

After removing the duplicates, the relevant papers were selected in three phases. In the first and the second phases, titles and abstracts of papers were screened, and the irrelevant papers were excluded. In the third phase, the full texts of the remaining papers were explored carefully to select only the relevant papers. To find any additional pertinent study, the reference list of all reviews and related papers were screened as well.

The included studies had the following criteria: 1. Observational cross-sectional design; 2. Longitudinal cohort studies which report the study association; 3. Measurement of PM concentration as an index for air pollution exposure; and 4. Reporting the Odds Ratio (OR), Relative Risk (RR), and  $\beta$ -coefficient of PM with child obesity. In the final step, all statistics were changed to the correlation coefficient values.

## 5. Data Extraction

Two reviewers extracted the data independently using a data collection form, including the first author's name, publication year, sample size, study design, as well as age, exposure measurement, statistical analysis, and the variables adjusted in the analyses.

## 5. 1. Quality assessment

Two independent reviewers (MB and MKH) evaluated the methodological quality of each study. The Strengthening the Reporting of Observational studies in Epidemiology (STROBE) checklist was used for the quality assessment of the papers. According to STROBE (22 questions), the included studies were divided into three groups of high, medium, and low-quality. The studies scored one to eight were ranked as low-quality studies, 9-16 as medium-quality ones, and 17-22 as high-quality papers. The two reviewers agreed on (80%) of cases. The remaining discrepancies were resolved by consultation and consensus.

## 5. 2. Statistical analysis

The effect sizes of RR, OR, and β-coefficient from all articles were extracted directly from the original reports. All effect sizes were transformed into (r: correlation), and Fisher z-transformation of the r value was applied for the pooled analysis (22, 23). The potential heterogeneity across studies was evaluated using the Cochran's Q test and was expressed using the I<sup>2</sup> index. The pooled results for Fisher z-transformation were calculated by the fixed-effects model (for low heterogeneity) or the random-effects model (for high heterogeneity). Publication bias was evaluated by the Egger's and the Begg's tests. Subgroup analyses and meta-regression were performed to seek the sources of heterogeneity. The sensitivity analyses were performed by omitting one study at a time to gauge the robustness of our results. All statistical analyses were conducted in STATA V. 14. 0.

## 6. Results

We initially retrieved 4391 articles from the databases. Figure 1 represents the search results. After the initial study of the titles and abstracts, the duplicate papers were omitted, and out of 4276 papers, five articles remained. No additional references were identified through checking the reference lists of selected papers.

The main characteristics of the studies included in the systematic review are presented in Appendix 1. Overall, the studies reported data on 33825 subjects, and they were published between 2010 and 2018.

## 6. 1. Meta-analysis of the correlations

Figure 2 showed the pooled results using random effect model. It showed that PM exposure was associated with the increased BMI (Fisher-z= 0. 022; 95% CI (-0. 057, 0. 102)) that overall effect size was not significant and heterogeneity of the included studies was as same fixed effect model.

Table 1 presents the results of the meta-regression analysis. The univariate meta-regression analyses indicated that none of the factors, including mean age, sample size, study location (Europe, Asia, and the USA), study type (cross-sectional and cohort), and PM type (2. 5 and 10) contributed to the heterogeneity of metaanalysis (P>0. 05 for all).

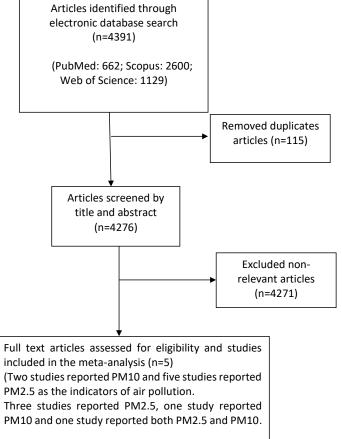
Table 2 presents the results of subgroup analysis according to the study location, study type, and PM type. We observed significant association between  $PM_{10}$  exposure and the increased BMI (Fisher's z=0. 034; 95% CI=0. 007, 0. 061) with no apparent heterogeneity (I<sup>2</sup>=16. 6%, P=0. 274) in the studies with  $PM_{10}$ . It suggests that the PM type may partially account for the heterogeneity among the studies on BMI (Figure 3).

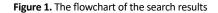
Begg's test and Egger's test revealed no obvious publication bias among these studies. The P-values for these tests were higher than 0. 05 (P=0. 661 and 1. 0, respectively). The results of sensitivity analyses showed that with excluding the study of Fleisch AF et al. (7. 7 years), the pooled Fisher's z for the subgroup  $PM_{2.5}$  increased. Although this change was not significant, it decreased the overall heterogeneity (I<sup>2</sup>=83. 1%, P<0. 001) (Figure 4).

Figure 4 Forest plot of Fisher's z values for the correlation between PM and BMI by PM type after excluding the study of Fleisch AF et al. (7. 7 years) Table 3 presents the results of converting Fisher's z values into correlation values. We found a significant relationship between  $PM_{10}$  and BMI (r=0. 034, P=0. 015), but the association of  $PM_{2.5}$  and BMI was not statistically significant (r=0. 035, P=0. 606).

## 7. Discussion

This systematic review and meta-analysis revealed a weak positive association between ambient  $PM_{10}$  and child obesity. However, the results for  $PM_{2.5}$  was not significant. A few meta-analysis or large sample size studies have explored the association of ambient PM with adult obesity or birth weight, but with childhood obesity (24-26).







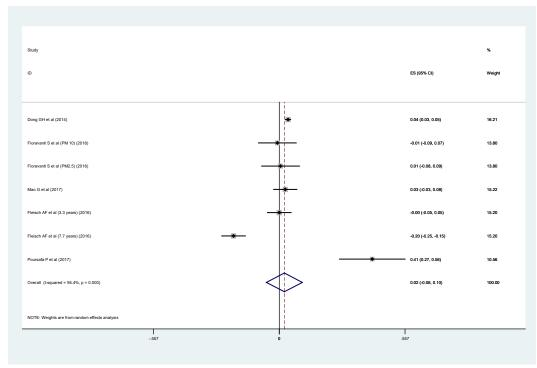


Figure 2. Forest plot of Fisher's z values indicating the correlation between PM and BMI

Journal of Pediatrics Review

	Covariate	В	SE	Р	95% CI
Year	of publication	0.016	0.056	0. 790	(-0. 128, 0. 159)
	Mean age	0. 040	0.030	0. 243	(-0. 038, 0. 118)
PM2	. 5 (Ref, PM10)	0. 024	0. 162	0. 889	(-0. 392, 0. 440)
Samp	Sample size of study		0.000007	0. 974	(-0. 00002, 0. 00002)
	USA	-0. 264	0. 144	0. 107	(-0. 664, 0. 136)
Study location: (Ref. : Asia)	Europe	-0. 207	0. 159	0. 109	(-0. 649, 0. 235)
	Study type: Cohort (Ref: Case control)	-0. 238	0. 121	0. 107	(-0. 550, 0. 074)

Table 1. Results of meta-regression analyses for the potential source of heterogeneity

SE: Standard Error; CI: Confidence Interval

Table 2. Results of subgroup analysis on the association between PM and BMI

Variables	Crowns	NO of Study	Effect Size (Ficher's) OF% Cl		Heterogeneity	
variables	Groups	NO. of Study	Effect Size (Fisher' z) 95% Cl	P -	l² (%)	Р
PM type	10	2	0. 034 (0. 007, 0. 061)	0.015	16.60	0. 274
Pivi type	2.5	3	0. 035 (-0. 099, 0. 169)	0.606	95.30	< 0. 001
Ctudu turo o	Cross-sectional	2	0. 218 (-0. 148, 0. 583)	0. 243	96. 10	< 0. 001
Study type	cohort	3	-0. 037 (-0. 132, 0. 057)	0. 442	91.60	< 0.001
	Asia	2	0. 218 (-0. 148, 0. 583)	0. 243	96. 10	< 0.001
Study location	Europe	1	-0. 001 (-0. 06, 0. 057)	0.961	0.00	0.818
	USA	2	-0. 059 (-0. 2, 0. 083)	0. 416	95. 50	< 0. 001

Journal of Pediatrics Review

Journal of Pediatrics Review

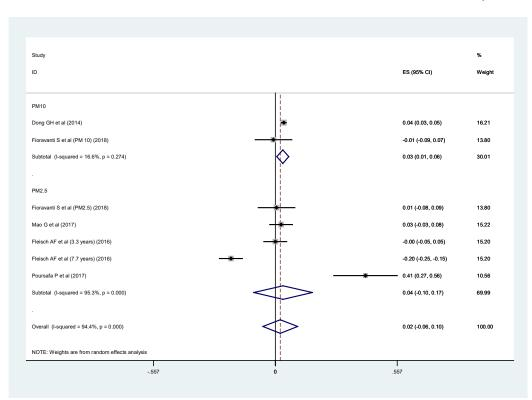
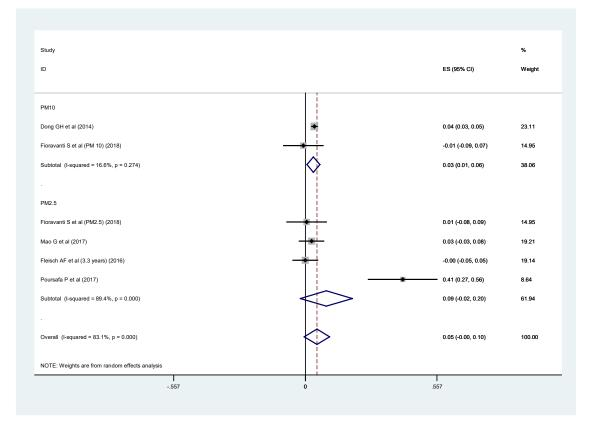


Figure 3. Forest plot of Fisher's z values indicating the correlation between PM and BMI by PM type

Journal of Pediatrics Review



#### Journal of Pediatrics Review

**Figure 4.** Forest plot of Fisher's z values, indicating the correlation between PM and BMI by PM type after excluding the study of Fleisch AF et al (7. 7 years)

Variables		Effect Size		H	leterogeneity	
variables	Pooled r	95% CI	Р	l²	Р	τ²
PM10	0.034	(0. 007, 0. 061)	0.015	16. 60%	0.0002	0.0002
PM2. 5	0. 035	(-0. 099 <i>,</i> 0. 167)	0.606	95. 30%	0.0216	0.022
overall	0.022	(-0. 057, 0. 102)	0. 579	94. 40%	0.0101	0.010

#### $\tau^2$ : Between-studies variance

These five studies investigated more than 33000 participants. The current literature provides conflicting results on the association between air pollution and childhood obesity (19-21, 27). We found a relatively weak positive relationship between exposure to  $PM_{10}$  and childhood BMI, consistent with most previous studies findings. Five of the seven studies included in the current meta-analysis reported the direct association of air pollution and child weight, whereas two cohort studies did not report such association (20, 21). Journal of Pediatrics Review

Such discrepancies among these studies results might be due to confounding factors like age, gender, ethnicity, physical activity, level of exposures, and some other factors. These findings might be confounded by heterogeneity due to multiple dispersions between studies such as study design, different techniques to measure PM concentration, the way PM levels is reported, and other various confounders which were adjusted in the analysis.

Only a few cross-sectional studies have investigated the relation of air pollution and obesity in children (16, 17, 20, 27-29). In a longitudinal study, higher exposure to NO, and

 $PM_{2.5}$  was associated with higher BMI, body fat percentage, and abdominal obesity during follow up and at the age of 18 in children who were overweight or obese at the study baseline (19). Another study conducted on overweight and obese minority youths found that higher exposures to NO<sub>2</sub> and PM<sub>2.5</sub> during one year before the study was not associated with obesity, but it was related to lower insulin sensitivity and higher acute insulin response to glucose, which might contribute to obesity (19, 30).

The mechanisms linking air pollution to obesity risk and type-2 diabetes are not entirely determined. The effects of air pollutants on immune response, oxidative stress, and insulin resistance might explain the results (31).

Air pollutants such as PM might increase the infiltration and activation of immune-competent cells, including monocyte and macrophages, in body tissues (32). Previous findings also indicated that early life exposure to  $PM_{2.5}$  might result in insulin resistance and obesity later in life, through NAD(P)H oxidase-derived superoxide anions, which might cause changes in adipocyte numbers and size (33).

Animal studies suggest that higher exposure to air pollutants might result in increased adipose tissue inflammation, accumulation of glucose in skeletal muscles, and therefore it might contribute to metabolic dysfunction and obesity (34, 35). Furthermore, previous studies indicate that long-term exposure to combustion-related air pollutants can increase systemic inflammation and oxidative stress (34).

Little information is available about the biological basis of the relationship between exposure to air pollutants and childhood obesity. There may be a potential for residual confounders, including socioeconomic status and physical activity, which can be associated with both air pollution exposure and children's weight. Therefore, residual confounding may affect the study results due to the associations of poor diet and low physical activity with child overweight and metabolic disruption. Also, these factors may be related to residential proximity to sources of air pollution (36, 37). For example, children living in areas with higher levels of air pollution usually belong to lower socioeconomic families who often consume higher amounts of total or saturated fats (27, 38).

Lack of physical activity among the children living in polluted regions (because of their parental control to restrict the children's exposure to air pollution) may be another reason for the excess weight in children. It is documented that overweight children usually have less frequent and shorter periods of activities compared to their normal weight peers (39, 40). However, the findings on the associations of exposure to air pollutants and childhood obesity are unlikely to be confounded by these factors, because many of these studies had adjusted these associations for socioeconomic status, as a strong predictor of dietary intake and physical activity (36).

Furthermore, misclassification of exposure to air pollutants might have occurred with residential-based estimates of pollutant exposure, which might decrease the observed effects (41). Some studies also lack information about other potential confounders such as active and passive smoking as well as exposure to noise pollution (19). Previous studies suggest that tobacco exposure and near roadway air pollution contribute to synergistic effects on the development of child obesity (18).

The findings of the current study concerning the association of exposure to ambient PM with childhood obesity should be considered with caution. The cross-sectional design of some studies used for this meta-analysis might preclude any causality. Another limitation is the high heterogeneity between studies. Other potential risk factors like child physical activity, familial socioeconomic status, and climate conditions were not available in some studies.

## 8. Conclusions

This systematic review and meta-analysis indicate that exposure to ambient  $PM_{10}$  has a weak positive association with childhood obesity. This finding should be considered in future studies and preventive programs. Our results are also useful for health policymakers and health care providers to design health promotion interventions and preventive strategies. More research is needed to clarify the effect of other ambient air pollutants on child health status.

## Ethical Considerations

#### **Compliance with ethical guidelines**

All ethical principles were considered in this article.

## Funding

This research did not receive any specific grant from funding agencies in the public, commercial, or not-forprofit sectors.

## Authors contribution's

Conceptualization, methodology, and investigation: All authors; Writing-original draft: Maryam Bahreynian; Writingreview & editing: Maryam Bahreynian, Roya Kelishadi, Mehri Khoshhali, and Marjan Mansourian; Supervision: Roya Kelishadi and Mehri Khoshhali.

#### **Conflicts of interest**

The authors declared no conflict of interests.

#### References

- 1. Caballero B. The global epidemic of obesity: An overview. Epidemiologic Reviews. 2007; 29(1):1-5. [DOI:10. 1093/ epirev/mxm012] [PMID]
- Kelishadi R. Childhood overweight, obesity, and the metabolic syndrome in developing countries. Epidemiologic Reviews. 2007; 29(1):62-76. [DOI:10. 1093/epirev/mxm003] [PMID]
- Swinburn BA, Sacks G, Hall KD, McPherson K, Finegood DT, Moodie ML, et al. The global obesity pandemic: Shaped by global drivers and local environments. The Lancet. 2011; 378(9793):804-14. [DOI:10. 1016/S0140-6736(11)60813-1]
- McAllister EJ, Dhurandhar NV, Keith SW, Aronne LJ, Barger J, Baskin M, et al. Ten putative contributors to the obesity epidemic. Critical Reviews in Food science and Nutrition. 2009; 49(10):868-913. [DOI:10. 1080/10408390903372599] [PMID] [PMCID]
- Keith SW, Redden DT, Katzmarzyk PT, Boggiano MM, Hanlon EC, Benca RM, et al. Putative contributors to the secular increase in obesity: Exploring the roads less traveled. International Journal of Obesity. 2006; 30(11):1585-94. [DOI:10. 1038/sj. ijo. 0803326] [PMID]
- Wang M, Beelen R, Stafoggia M, Raaschou-Nielsen O, Andersen ZJ, Hoffmann B, et al. Long-term exposure to elemental constituents of particulate matter and cardiovascular mortality in 19 European cohorts: Results from the ESCAPE and TRANSPHORM projects. Environment International. 2014; 66:97-106. [DOI:10. 1016/j. envint. 2014. 01. 026] [PMID]
- Rajagopalan S, Brook RD. Air pollution and type 2 diabetes: Mechanistic insights. Diabetes. 2012; 61(12):3037-45. [DOI:10.2337/db12-0190] [PMID] [PMCID]
- de Groot P, Munden RF. Lung cancer epidemiology, risk factors, and prevention. Radiologic Clinics. 2012; 50(5):863-76.
  [DOI:10. 1016/j. rcl. 2012. 06. 006] [PMID]
- Ino T, Shibuya T, Saito K, Inaba Y. Relationship between body mass index of offspring and maternal smoking during preg-

nancy. International Journal of Obesity. 2012; 36(4):554-8. [DOI:10. 1038/ijo. 2011. 255] [PMID]

- Bolton JL, Smith SH, Huff NC, Gilmour MI, Foster WM, Auten RL, et al. Prenatal air pollution exposure induces neuroinflammation and predisposes offspring to weight gain in adulthood in a sex-specific manner. The FASEB Journal. 2012; 26(11):4743-54. [DOI:10. 1096/fj. 12-210989] [PMID]
- Rundle A, Hoepner L, Hassoun A, Oberfield S, Freyer G, Holmes D, et al. Association of childhood obesity with maternal exposure to ambient air polycyclic aromatic hydrocarbons during pregnancy. American Journal of Epidemiology. 2012; 175(11):1163-72. [DOI:10. 1093/aje/kwr455] [PMID] [PMID]
- Thayer KA, Heindel JJ, Bucher JR, Gallo MA. Role of environmental chemicals in diabetes and obesity: A national toxicology program workshop review. Environmental Health Perspectives. 2012; 120(6):779-89. [DOI:10. 1289/ehp. 1104597] [PMID] [PMCID]
- Kim HW, Kam S, Lee DH. Synergistic interaction between polycyclic aromatic hydrocarbons and environmental tobacco smoke on the risk of obesity in children and adolescents: The US national health and nutrition examination survey 2003-2008. Environmental Research. 2014; 135:354-60. [DOI:10.1016/j.envres. 2014. 08.032] [PMID]
- Dong GH, Wang J, Zeng XW, Chen L, Qin XD, Zhou Y, et al. Interactions between air pollution and obesity on blood pressure and hypertension in Chinese children. Epidemiology. 2015; 26(5):740-7. [DOI:10. 1097/EDE. 000000000000336] [PMID]
- Fleisch AF, Rifas-Shiman SL, Koutrakis P, Schwartz JD, Kloog I, Melly S, et al. Prenatal exposure to traffic pollution: Associations with reduced fetal growth and rapid infant weight gain. Epidemiology. 2015; 26(1):43-50. [DOI:10. 1097/EDE. 000000000000203] [PMID] [PMID]
- Jerrett M, McConnell R, Chang CR, Wolch J, Reynolds K, Lurmann F, et al. Automobile traffic around the home and attained body mass index: A longitudinal cohort study of children aged 10-18 years. Preventive Medicine. 2010; (Suppl. 50):S50-8. [DOI:10. 1016/j. ypmed. 2009. 09. 026] [PMID] [PMCID]
- Jerrett M, McConnell R, Wolch J, Chang R, Lam C, Dunton G, et al. Traffic-related air pollution and obesity formation in children: A longitudinal, multilevel analysis. Environmental Health. 2014; 13:49. [DOI:10. 1186/1476-069X-13-49] [PMID] [PMCID]
- McConnell R, Shen E, Gilliland FD, Jerrett M, Wolch J, Chang CC, et al. A longitudinal cohort study of body mass index and childhood exposure to secondhand tobacco smoke and air pollution: The Southern California Children's Health Study. Environmental Health Perspectives. 2015; 123(4):360-6. [DOI:10. 1289/ehp. 1307031] [PMID] [PMCID]
- 19. Alderete TL, Habre R, Toledo-Corral CM, Berhane K, Chen Z, Lurmann FW, et al. Longitudinal associations between am-

bient air pollution with insulin sensitivity,  $\beta$ -cell function, and adiposity in Los Angeles Latino children. Diabetes. 2017; 66(7):1789-96. [DOI:10. 2337/db16-1416] [PMID] [PMCID]

- Fioravanti S, Cesaroni G, Badaloni C, Michelozzi P, Forastiere F, Porta D. Traffic-related air pollution and childhood obesity in an Italian birth cohort. Environmental Research. 2018; 160:479-86. [DOI:10. 1016/j. envres. 2017. 10. 003] [PMID]
- Fleisch AF, Luttmann-Gibson H, Perng W, Rifas-Shiman SL, Coull BA, Kloog I, et al. Prenatal and early life exposure to traffic pollution and cardiometabolic health in childhood. Pediatric Obesity. 2017; 12(1):48-57. [DOI:10. 1111/ijpo. 12106] [PMID] [PMCID]
- Borenstein M, Hedges LV, Higgins JPT, Rothstein HR. Introduction to meta-analysis. New York: John Wiley and Sons; 2009.
- Peterson RA, Brown SP. On the use of beta coefficients in meta-analysis. Journal of Applied Psychology. 2005; 90(1):175-81. [DOI:10.1037/0021-9010.90.1.175] [PMID]
- Mazidi M, Speakman JR. Ambient particulate air pollution (PM2. 5) is associated with the ratio of type 2 diabetes to obesity. Scientific Reports. 2017; 7(1):9144. [DOI:10.1038/ s41598-017-08287-1] [PMID] [PMCID]
- Stieb DM, Chen L, Eshoul M, Judek S. Ambient air pollution, birth weight and preterm birth: A systematic review and meta-analysis. Environmental Research. 2012; 117:100-11. [DOI:10. 1016/j. envres. 2012. 05. 007] [PMID]
- 26. Li X, Huang S, Jiao A, Yang X, Yun J, Wang Y, et al. Association between ambient fine particulate matter and preterm birth or term low birth weight: An updated systematic review and meta-analysis. Environmental Pollution. 2017; 227:596-605. [DOI:10. 1016/j. envpol. 2017. 03. 055] [PMID]
- Dong GH, Qian ZM, Liu MM, Wang D, Ren WH, Flick LH, et al. Ambient air pollution and the prevalence of obesity in Chinese children: The seven northeastern cities study. Obesity. 2014; 22(3):795-800. [DOI:10. 1002/oby. 20198]
- McConnell R, Gilliland FD, Goran M, Allayee H, Hricko A, Mittelman S. Does near-roadway air pollution contribute to childhood obesity? Pediatric Obesity. 2016;11(1):1-3. [DOI:10. 1111/ijpo. 12016] [PMID] [PMCID]
- Vrijheid M, Casas M, Gascon M, Valvi D, Nieuwenhuijsen M. Environmental pollutants and child health-a review of recent concerns. International Journal of Hygiene and Environmental Health. 2016; 219(4-5):331-42. [DOI:10. 1016/j. ijheh. 2016. 05. 001] [PMID]
- Toledo-Corral C, Alderete T, Habre R, Berhane K, Lurmann F, Weigensberg M, et al. Effects of air pollution exposure on glucose metabolism in Los Angeles minority children. Pediatric Obesity. 2018; 13(1):54-62. [DOI:10. 1111/ijpo. 12188] [PMID] [PMCID]

- Kelishadi R, Mirghaffari N, Poursafa P, Gidding SS. Lifestyle and environmental factors associated with inflammation, oxidative stress and insulin resistance in children. Atherosclerosis. 2009; 203(1):311-9. [DOI:10. 1016/j. atherosclerosis. 2008. 06. 022] [PMID]
- Zou MH. Is NAD (P) H oxidase a missing link for air pollution-enhanced obesity? Arteriosclerosis, Thrombosis, and Vascular Biology. 2010; 30(12):2323-4. [DOI:10. 1161/AT-VBAHA. 110. 216648] [PMID] [PMCID]
- Xu X, Yavar Z, Verdin M, Ying Z, Mihai G, Kampfrath T, et al. Effect of early particulate air pollution exposure on obesity in mice: Role of p47phox. Arteriosclerosis, Thrombosis, and Vascular Biology. 2010; 30(12):2518-27. [DOI:10. 1161/ATVBAHA. 110. 215350] [PMID] [PMID]
- 34. Sun Q, Yue P, Deiuliis JA, Lumeng CN, Kampfrath T, Mikolaj MB, et al. Ambient air pollution exaggerates adipose inflammation and insulin resistance in a mouse model of diet-induced obesity. Circulation. 2009; 119(4):538-46. [DOI:10. 1161/CIRCULATIONAHA. 108. 799015] [PMID] [PMCID]
- Liu C, Xu X, Bai Y, Wang TY, Rao X, Wang A, et al. Air pollution-mediated susceptibility to inflammation and insulin resistance: Influence of CCR<sub>2</sub> pathways in mice. Environmental Health Perspectives. 2014; 122(1):17-26. [DOI:10. 1289/ehp. 1306841] [PMID] [PMCID]
- Hajat A, Diez-Roux AV, Adar SD, Auchincloss AH, Lovasi GS, O'Neill MS, et al. Air pollution and individual and neighborhood socioeconomic status: Evidence from the Multi-Ethnic Study of Atherosclerosis (MESA). Environmental Health Perspectives. 2013; 121(11-12):1325-33. [DOI:10. 1289/ ehp. 1206337] [PMID] [PMCID]
- Fram MS, Ritchie LD, Rosen N, Frongillo EA. Child experience of food insecurity is associated with child diet and physical activity. The Journal of Nutrition. 2015; 145(3):499-504.
  [DOI:10. 3945/jn. 114. 194365] [PMID]
- Krebs NF JM, American academy of pediatrics committee on nutrition. Prevention of pediatric overweight and obesity. Pediatrics. 2003; 112(2):424-30. [DOI:10. 1542/peds. 112. 2. 424] [PMID]
- Bourdeaudhuij I, Lefevre J, Deforche B, Wijndaele K, Matton L, Philippaerts R. Physical activity and psychosocial correlates in normal weight and overweight 11 to 19 year olds. Obesity. 2005; 13(6):1097-105. [DOI:10. 1038/oby. 2005. 128] [PMID]
- Trost SG, Kerr L, Ward DS, Pate RR. Physical activity and determinants of physical activity in obese and non-obese children. International Journal of Obesity. 2001; 25(6):822-9. [DOI:10. 1038/sj. ijo. 0801621] [PMID]
- Nerriere É, Zmirou-Navier D, Blanchard O, Momas I, Ladner J, Le Moullec Y, et al. Can we use fixed ambient air monitors to estimate population long-term exposure to air pollutants? The case of spatial variability in the Genotox ER study. Environmental Research. 2005; 97(1):32-42. [DOI:10. 1016/j. envres. 2004. 07. 009] [PMID]

Author(s)/ Date	Study Location	Study Design	Follow Up Dura- tion	Sample Size	Age (y)	Outcome	Exposure Assess- ment Method	Exposure	Group / Subgroups	Effect Size CI (95%)
	Southern California, USA								Annual average daily traffic (AADT) 150 m	B (SE): 0. 0039 (0. 0008)
Michael Jerrett, 2010		Cohort	8-year follow- up	2889	10–18 years	Body Mass Index (BMI)		Traffic-related air pollution	AADT 300 m	0. 0013 (0. 0008)
Pei, 2013	Germany	Cohort	10-year follow- up	3121 Females (N=1114), Males (N=1158)	10 (We predicted standardized body mass index (BMI) at 10 years of age using stan- dardized BMIs from birth to 5 years. )		Maternal smoking dur- ing pregnancy			β (CI); 0. 13 (0. 03, 0. 22)
									Traffic density Non-Freeway NOx	B (SE) 0. 0002 (0. 0001) 0. 0861 (0. 0255)
Michael Jer- rett (2014)	Southern California, USA	Cohort	4-year follow- up	N=4550	5–11 years				NOX	0. 0801 (0. 0

Bahreynian M, et al. Exposure to Ambient Particulate Matter and Childhood Obesity. Association Between Exposure to Ambient Particulate. J Pediatr Rev. 2020; 8(1):1-14.

January 2020, Volume 8, Issue 1, Number 17

Rob McCon- nel, 2015	Guang-Hui Dong, 2014	Author(s)/ Date
Southern California, USA	China	Study Location
Cohort	Cross- sectional	Study Design
8-year		Follow Up Dura- tion
3318	30056	Sample Size
10-18	2-14	Age (y)
BA	Obesity BMI> 95th per- centile	Outcome
Residential near-road- way pollution exposure (NRP) was estimated based on a line source dispersion model accounting for traffic volume, proximity, and meteorology	Measurements of ambi- ent PM <sub>10</sub> , SO <sub>2</sub> , NO2, and O <sub>3</sub> concentrations from 2006 to 2008 were obtained at municipal air pollution monitoring stations.	Exposure Assess- ment Method
Secondhand	PM <sub>10</sub> (µg/m³) SO <sub>2</sub> (ppb) NO2 (ppb) O <sub>3</sub> (ppb)	Exposure
		Group / Subgroups
BMI growth (95%CI): One smoker at home: 0. 48 (0. 16, 1.12) Two or more than 2 smokers at home: 1. 08 (0. 19, 1.97) Matemal smoking during pregnancy; 0. 72 (0. 14, 1. 31) NRP: 1. 13 (0. 61, 1.65). The difference in the attained BMI (95%CI): One smoker at home: 0. 95 (0. 42, 1.47) $\geq 2$ smokers at home: 1. 77 (1. 04, 2.51 Matemal smoking during pregnancy; 1.4(0.66, 1.62 NRP: 1. 27 (0. 75, 1.80)	OR(CI): 1.19 (1.11-1.26) 1.11 (1.03-1.20) 1.13 (1.04-1.22) 1.14 (1.04-1.24)	Effect Size CI (95%)
Ethnicity, sex, community, year of enrollment, and age	Age, gender, parental education, breast feeding, low birth weight, area of residence per person, house decorations, home coal use, ventilation device in the kitchen, air exchange in winter, passive smoking exposure, and districts	Adjustment Factors

Yueh- HsiuMathil- daChiua 2017	Fleisch, 2016	Author(s)/ Date
Boston, USA	USA USA	Study Location
Cohort	Cohort	Study Design
4.0±0. 7 years	Early child- hood (me- dian: 3. 3 years of age) mid- hood (me- dian: 7. 7 years of age)	Follow Up Dura- tion
239	1418	Sample Size
	Mean (standard deviation) of age at ardy childhood visit 3. 3 (0. 4), and at mid-childhood visit 8. 0 (0. 9)	Age (y)
BMI, z- score	BMI z-score	Outcome
Prenatal daily PM <sub>2</sub> , <sub>5</sub> exposure was esti- mated using a validated satellite-based spatio- temporal model. Prenatal PM <sub>3,5</sub> level (μg/m <sup>3</sup> Median IQR 10. 7(9. 9–11. 4)	Spatiotemporal models to estimate prenatal and early life residential PM_2.s and black carbon exposure as well as traf- fic density and roadway proximity.	Exposure Assess- ment Method
PM <sub>2.5</sub> (µg/m³)	PM, <sub>2,5</sub> (µg/m³) Near-residence traffic density Proximity to major roadway, birth address Reference:2200m Proximity to major roadway, early child- hood address Reference:2200m	Exposure
Girls Boys	Third trimes- ter Vear prior to early child- hood visit Birth address Som [50, 100m] [100, 200m] [50, 100 m] [50, 100 m]	Group / Subgroups
-0. 12 (-0. 37,-0. 03) 0. 21 (0. 003,-0. 37)	3. 3 years 0. 0 -0. 1 -0. 0 (-0. 1, 0. 1) 0. 0 (-0. 0, 0. 1) 0. 0 (-0. 0, 0. 1) 0. 0 (-0. 0, 0. 1) -0. 0 (-0. 4, 0. 3) 0. 1 (-0. 2, 0. 5) -0. 1 (-0. 4, 0. 3) (-0. 2, 0. 3)	Effect Size CI (95%)
Maternal age, race/ ethnicity, education, pre- pregnancy BMI, and child's age at anthropometric measurement	Child (age, sex and race/ ethnicity), mother (age, education, and smok- ing during pregnancy), neighborhood (census tract median income), season and date of health outcome	Adjustment Factors

Bahreynian M, et al. Exposure to Ambient Particulate Matter and Childhood Obesity. Association Between Exposure to Ambient Particulate. J Pediatr Rev. 2020; 8(1):1-14.

January 2020, Volume 8, Issue 1, Number 17

Guangyun Mao, 2017	Sara Fiora- vant, 2018	Poursafa, 2017	Tanya. Alde- rete, 2017	Author(s)/ Date
Boston, USA	Italy	Iran	Los Ange- Ies, USA	Study Location
Cohort	Cohort	Cross- sectional	Cohort	Study Design
2-year follow- up	8-year follow- up	I	3.4 years	Up Dura- tion
1,446	581	186	314 overweight and obese children	Sample Size
first 2 years of life	Birth-8 years	6-18	8-15 years	Age (y)
	Prevalence of over- weight/ obesity was 9. 3% and 36.9%	BMI	BM	Outcome
	Air pollution was as- sessed at the residential address	The air quality index (AQI) is used to describe the level of air pollution with adverse health effects. We used PM <sub>2</sub> <sub>5</sub> data.	NO2 and PM <sub>2.5</sub> were modeled as long-term exposure using cumula- tive 12-month averaged exposure during the follow-up. Estimated effect esti- mates were reported for a A 5-ppb difference in NO2 and a 4-µg/m <sup>3</sup> difference in PM <sub>2.5</sub>	Exposure Assess- ment Method
Comparing the highest and low- est quartiles of PM (2:5 µg/m³)	NO2 (per 10 μg/ m <sup>3</sup> ) NOX (per 20 μg/ m <sup>3</sup> ) PM <sub>10</sub> (per 10 μg/ m <sup>3</sup> ) PM <sub>2.5</sub> (per 5 μg/ μg/m <sup>3</sup> ) PM <sub>2.5</sub> abs (per 1 μg/m <sup>3</sup> )		NO, (ppb) PM <sub>2.5</sub> (µg/m³)	Exposure
				Group / Subgroups
The adjusted Rela- tive Risks (RRs) 1. 3 (1. 1, 1. 5)	0. 99 (0. 86, 1. 12) 0. 86, 1. 12) 0. 86, 1. 12) 0. 971 (0. 77, 1. 23) 1. 02 (0. 75, 1. 40) 0. 91 (0. 77, 1. 09) 1. 10 (0. 88, 1. 37)	B=0. 34	2. 1 (0. 1, 4. 1) 3. 8 (1, 6. 6)	Effect Size Cl (95%)
Maternal age at delivery, race/ ethnicity, education level, smoking status, diabetes, marriage status, household income per year, the season of child- birth, preterm birth, birth weight, and breastfeeding	Maternal and paternal education, maternal pre- pregnancy BMI, maternal smoking during pregnancy, gestational diabetes, maternal age at delivery, gestational age, childbirth weight, breast- feeding duration, age (in months) at weaning	Age and gender	Sex, Tanner stage, the season of testing (warm/cold), prior year exposure at each follow-up visit, social position, body fat percentage (where appropriate), study wave, and study entry year	Adjustment Factors

This Page Intentionally Left Blank